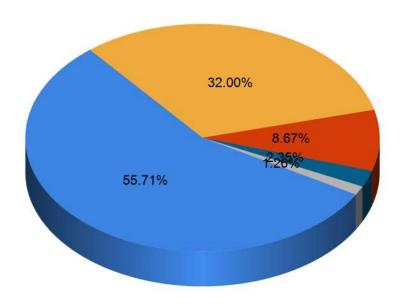
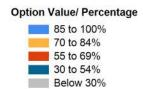
Q.1 How much of the syllabus was covered in the class ?

- 4-85 to 100%
- 3-70 to 84%
- 2- 55 to 69%
- 1-30 to 54%
- 0- Below 30%

Choice Number/ Remark	Students Given Responses
4- Excellent	2204
3- Better	1266
2- Good	343
1- Satisfactory	93
0- Poor	50

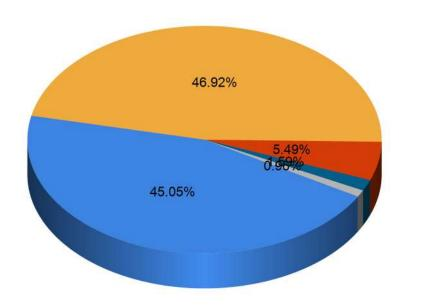





Q.2 How well did the teachers prepare for the classes?

- 4- Thoroughly
- 3- Satisfactorily
- 2- Poorly
- 1- Indifferently
- 0- Won't teach at all

Choice Number/ Remark	Students Given Responses
4- Excellent	1782
3- Better	1856
2- Good	217
1- Satisfactory	63
0- Poor	38

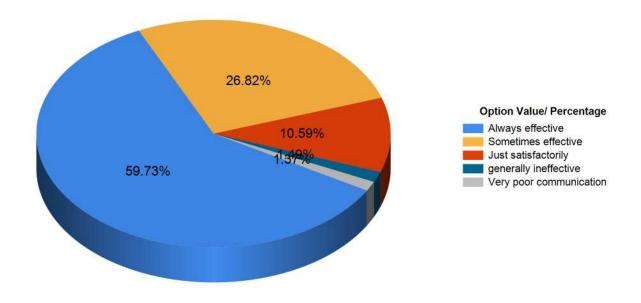




Q.3 How well were the teachers able to communicate?

- 4- Always effective
- 3- Sometimes effective
- 2- Just satisfactorily
- 1- generally ineffective
- 0- Very poor communication

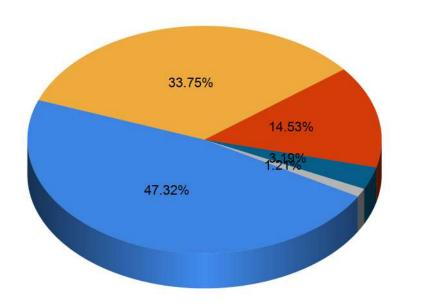
Choice Number/ Remark	Students Given Responses
4- Excellent	2363
3- Better	1061
2- Good	419
1- Satisfactory	59
0- Poor	54



Q.4 The teacher's approach to teaching can best be described as

- 4- Excellent
- 3- Very good
- 2- Good
- 1- Fair
- 0-Poor

Choice Number/ Remark	Students Given Responses
4- Excellent	1872
3- Better	1335
2- Good	575
1- Satisfactory	126
0- Poor	48

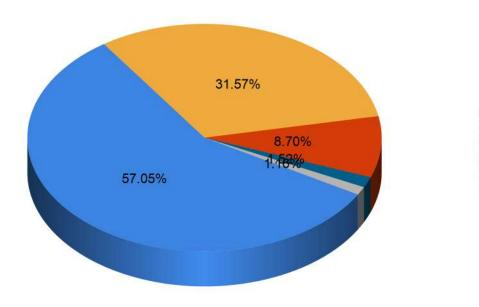




Q.5 Fairness of the internal evaluation process by the teachers.

- 4- Always fair
- 3- Usually fair
- 2- Sometimes unfair
- 1- Usually unfair
- 0- Unfair

Choice Number/ Remark	Students Given Responses
4- Excellent	2257
3- Better	1249
2- Good	344
1- Satisfactory	60
0- Poor	46

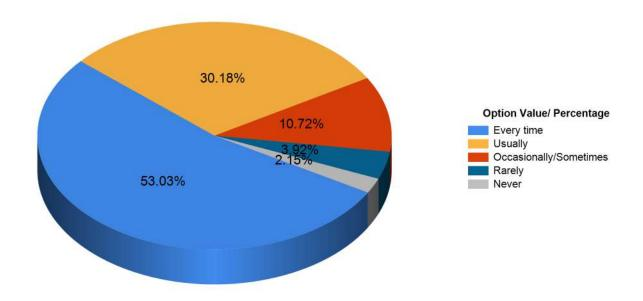




Q.6 Was your performance in assignment discussed with you?

- 4- Every time
- 3- Usually
- 2- Occasionally/Sometimes
- 1- Rarely
- 0- Never

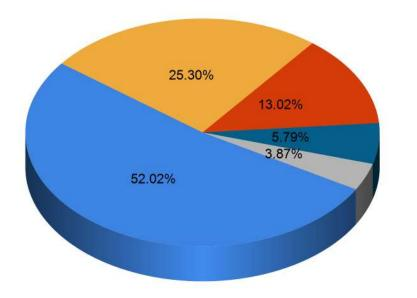
Choice Number/ Remark	Students Given Responses
4- Excellent	2098
3- Better	1194
2- Good	424
1- Satisfactory	155
0- Poor	85



Q.7 The institute takes active interest in promoting intership, student exchange, field visit opportunities for students

- 4- Regularly
- 3- Often
- 2- Sometimes
- 1- Rarely
- 0-Never

Choice Number/ Remark	Students Given Responses
4- Excellent	2058
3- Better	1001
2- Good	515
1- Satisfactory	229
0- Poor	153

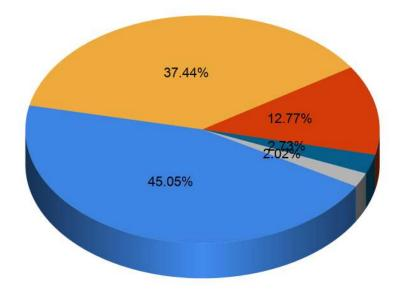


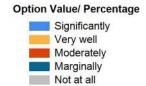


Q.8 The teaching and mentoring process in your institution facilitates you in congnitive, social and emotional growth.

- 4- Significantly
- 3- Very well
- 2- Moderately
- 1- Marginally
- 0- Not at all

Choice Number/ Remark	Students Given Responses
4- Excellent	1782
3- Better	1481
2- Good	505
1- Satisfactory	108
0- Poor	80

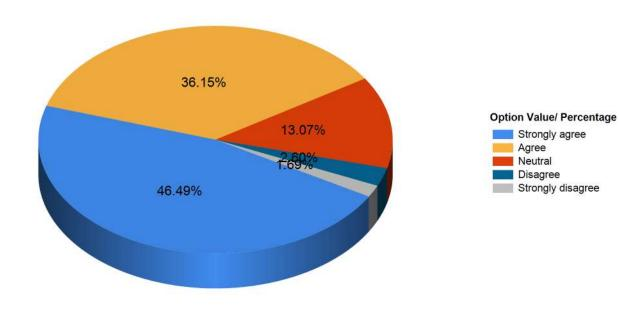




Q.9 The institution provides multiple opportunities to learn and grow.

- 4- Strongly agree
- 3- Agree
- 2- Neutral
- 1- Disagree
- 0- Strongly disagree

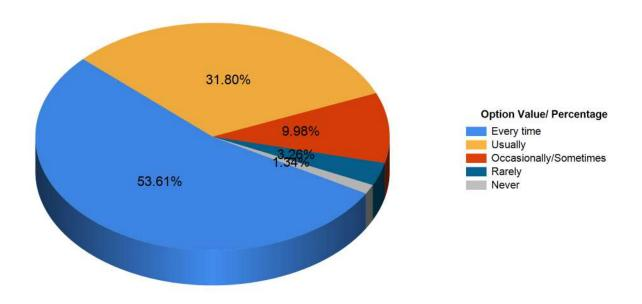
Choice Number/ Remark	Students Given Responses
4- Excellent	1839
3- Better	1430
2- Good	517
1- Satisfactory	103
0- Poor	67



Q.10 Teachers inform you about expected competencies, course outcomes and programme outcomes.

- 4- Every time
- 3- Usually
- 2- Occasionally/Sometimes
- 1- Rarely
- 0-Never

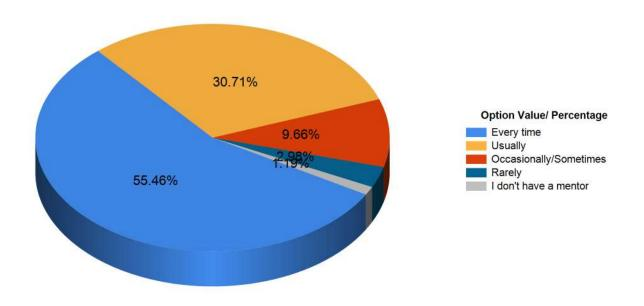
Choice Number/ Remark	Students Given Responses
4- Excellent	2121
3- Better	1258
2- Good	395
1- Satisfactory	129
0- Poor	53



Q.11 Your mentor does a necessary follow-up with an assigned task to you.

- 4- Every time
- 3- Usually
- 2- Occasionally/Sometimes
- 1- Rarely
- 0- I don't have a mentor

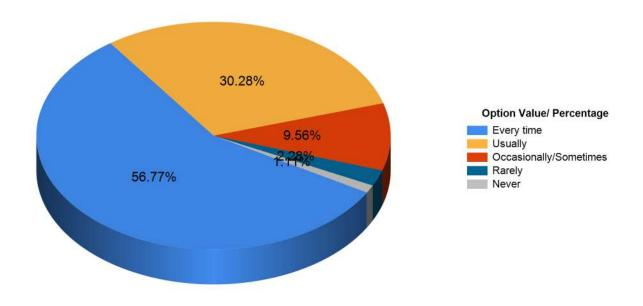
Choice Number/ Remark	Students Given Responses
4- Excellent	2194
3- Better	1215
2- Good	382
1- Satisfactory	118
0- Poor	47



Q.12 The teachers illustrate the concepts through examples and applications

- 4- Every time
- 3- Usually
- 2- Occasionally/Sometimes
- 1- Rarely
- 0-Never

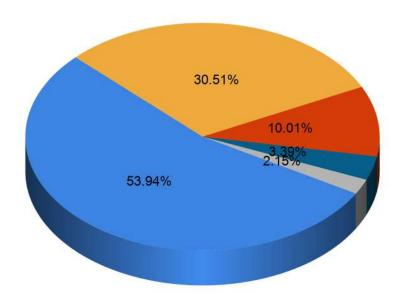
Choice Number/ Remark	Students Given Responses
4- Excellent	2246
3- Better	1198
2- Good	378
1- Satisfactory	90
0- Poor	44



Q.13 The teachers identify your strengths and encourage you with providing right level of challenges.

- 4- Fully
- 3- Reasonably
- 2- Partially
- 1- Slightly
- 0- Unable to

Choice Number/ Remark	Students Given Responses
4- Excellent	2134
3- Better	1207
2- Good	396
1- Satisfactory	134
0- Poor	85

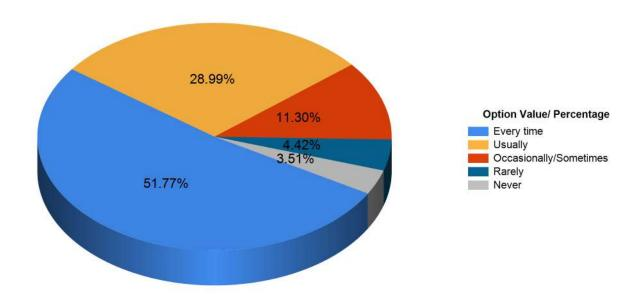




Q.14 Teachers are able to identify your weaknesses and help you to overcome them

- 4- Every time
- 3- Usually
- 2- Occasionally/Sometimes
- 1- Rarely
- 0- Never

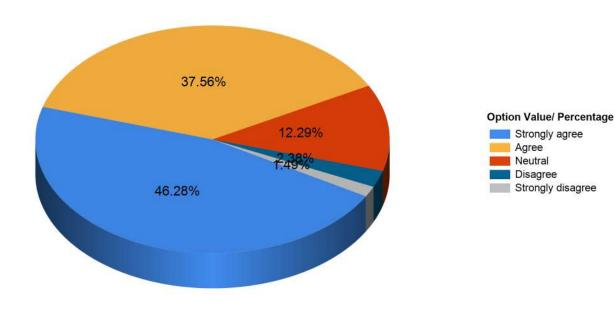
Choice Number/ Remark	Students Given Responses
4- Excellent	2048
3- Better	1147
2- Good	447
1- Satisfactory	175
0- Poor	139



Q.15 The institution makes effort to engage students in the monitoring, review and continuous quality improvement of the teaching learning process

- 4- Strongly agree
- 3- Agree
- 2- Neutral
- 1- Disagree
- 0- Strongly disagree

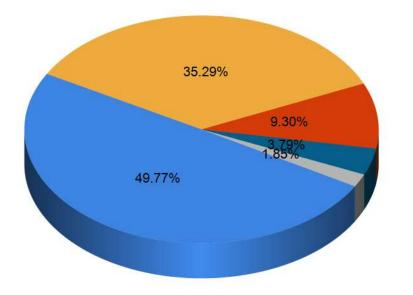
Choice Number/ Remark	Students Given Responses
4- Excellent	1831
3- Better	1486
2- Good	486
1- Satisfactory	94
0- Poor	59



Q.16 The institute/teachers use student centric methods, such as experiential learning, participative learning and problem solving methodologies for enhancing learning experiences

- 4- To great extent
- 3- Moderate
- 2- Some what
- 1- Very little
- 0- Not at all

Choice Number/ Remark	Students Given Responses
4- Excellent	1969
3- Better	1396
2- Good	368
1- Satisfactory	150
0- Poor	73



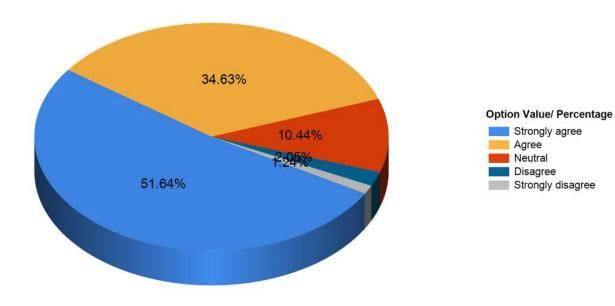




Q.17 Teachers encourage you to participate in extracurricular activities

- 4- Strongly agree
- 3- Agree
- 2- Neutral
- 1- Disagree
- 0- Strongly disagree

Choice Number/ Remark	Students Given Responses
4- Excellent	2043
3- Better	1370
2- Good	413
1- Satisfactory	81
0- Poor	49

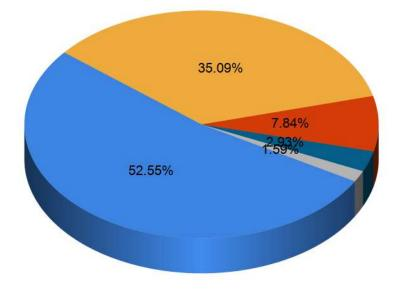


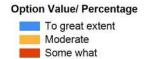
Q.18 Effort are made by the institute/teachers to inculcate soft skills and employability skills to make you ready for the world of work

- 4- To great extent
- 3- Moderate
- 2- Some what
- 1- Very little
- 0- Not at all

Choice Number/ Remark	Students Given Responses
4- Excellent	2079
3- Better	1388
2- Good	310
1- Satisfactory	116
0- Poor	63

Student Given Responses





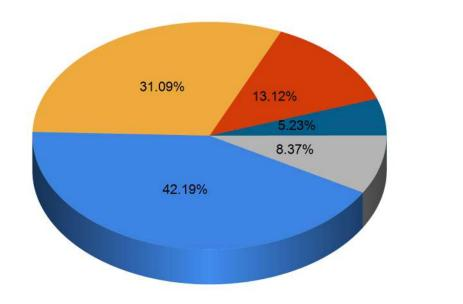
Very little

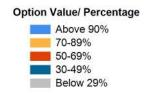
Not at all

Q.19 What percentage of teachers use ICT tools such as LCD projector, Multimedia, etc. while teaching

- 4- Above 90%
- 3-70-89%
- 2-50-69%
- 1-30-49%
- 0- Below 29%

Choice Number/ Remark	Students Given Responses
4- Excellent	1669
3- Better	1230
2- Good	519
1- Satisfactory	207
0- Poor	331





Q.20 The overall quality of teaching-learning process in your institute is very good.

- 4- Strongly agree
- 3- Agree
- 2- Neutral
- 1- Disagree
- 0- Strongly disagree

Choice Number/ Remark	Students Given Responses
4- Excellent	1824
3- Better	1464
2- Good	504
1- Satisfactory	107
0- Poor	57

